

SW

SW SERIES IRON-WEIGHING PLATFORMS



Lever platforms with a single load cell, suitable for weighing metal sections, rods, pipes and plates in industrial and commercial applications. Standard version is with approved load cell.

Working in cooperation with:

UAB DESKA

PRAMONES 5 - LT-94102 - KLAIPEDA - LITHUANIA
Tel. 00370-46-381089 Fax. 00370-445-76466
info@deska.lt

**The best solution
for advanced industrial
applications**

MAIN FEATURES

- Functions with 1 approved load cell protected against dust and water splashes according to IP65 standards and with OIML certification (350 Ohm input resistance).
- Sturdy painted steel section structure, and load surface with support bars, fixed edges, and flip-down edges on the operator side.
- Levers, cutters and bearings are in hardened ground chrome steel.
- Platform oscillation on steel balls and oscillation locks for avoiding overturns.
- Level.
- Front series tubular for easy handling of the scale with a forklift truck.
- Up to 15 Vdc power supply
- IP67 hermetic junction box and wiring with 5m long 6-pin cable with connectors for connection to the indicator.

PACKAGING IS INCLUDED IN THE PRICE

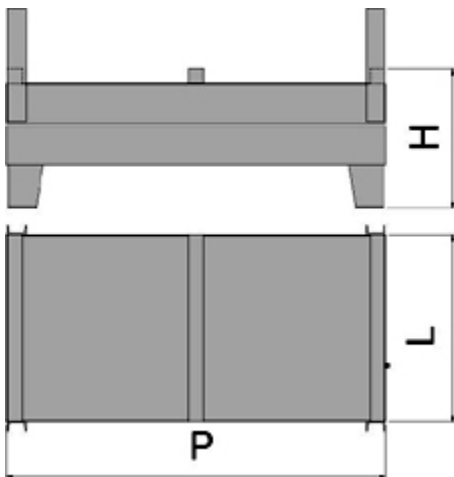
for the complete protection against scratches and bumps during transportation. The iron-weigher SW is shipped inside a sturdy wooden case which is custom made.

This special service is included in the price of the product.

OPTIONS ONLY AVAILABLE AT TIME OF ORDER



- Connection to the indicator and calibration with CE-M 3000e single range or 3000e+3000e dual range approval (depending on the indicators used).
- Models with special sizes and capacities (ask for estimate).

DETAIL 1



VERSIONS

Available versions

Codice	l x w x h (mm)	Max (kg)	d (g)	 (g)*	 2R (g)*
SWA15	1000x2000x650	1500	200	500	200-500
SWA30	1000x2000x650	3000	500	1000	500-1000
SWC15	1000x3000x650	1500	200	500	200-500
SWC30	1000x3000x650	3000	500	1000	500-1000
SWC60	1000x3000x650	6000	1000	2000	1000-2000
SWD30	1500x3000x650	3000	500	1000	500-1000
SWD60	1500x3000x650	6000	1000	2000	1000-2000

(*) Divisions obtainable only with the relative options, in combination with Dini Argeo weight indicator.



www.diniargeo.com



DINI AR GEO
FRANCE sarl
Nogent-sur-Marne

DINI AR GEO
GMBH
Sinsheim - Germany

DINI AR GEO
UK Ltd
Taunton - United Kingdom

DINI AR GEO WEIGHING
INSTRUMENTS Ltd
Shanghai - China

DINI AR GEO
WEIGHBRIDGES
Calto (RO) - Italy



HEAD OFFICE
Via Della Fisica, 20
41042 Spezzano di Fiorano Modena - Italy



UAB DESKA

PRAMONES 5 - LT-94102 - KLAIPEDA - LITHUANIA

Tel. 00370-46-381089 Fax. 00370-445-76466

info@deska.lt

SALES AND TECHNICAL ASSISTANCE SERVICE